





#### **UNIT - 6**

# AT THE ZOO

# Colour the pictures.


























## What a long neck!










## Bittu and Ammu with animals










#### Which animal is it?


Ammu shows Bittu some animals and asks about them.

It is big.
It has a long trunk.
What is it?



It is tall.
It has a long neck.
What is it?











## **Animals**

# Look at the pictures of animals and talk about them.

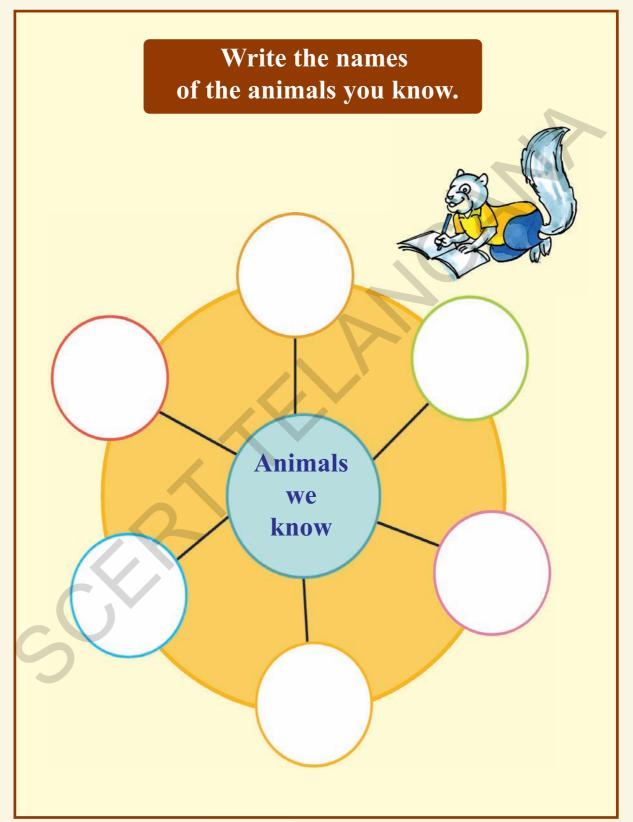








## **Animals we know**









#### Which bird is it?



Ammu asks about the parrot and the peacock.

It has green feathers.
It has a red beak.
Which bird is it?

This is a .....

It has a blue neck.
It has colourful feathers.
Which bird is it?

This is a .....



- 1. What do you call these birds?
- 2. What is Ammu saying about these birds?











#### **Birds**





black feathers sharp beak crow

grey feathers small beak sparrow

birds






white feathers flat beak duck







## Ammu's new friend










## **Sharing food**





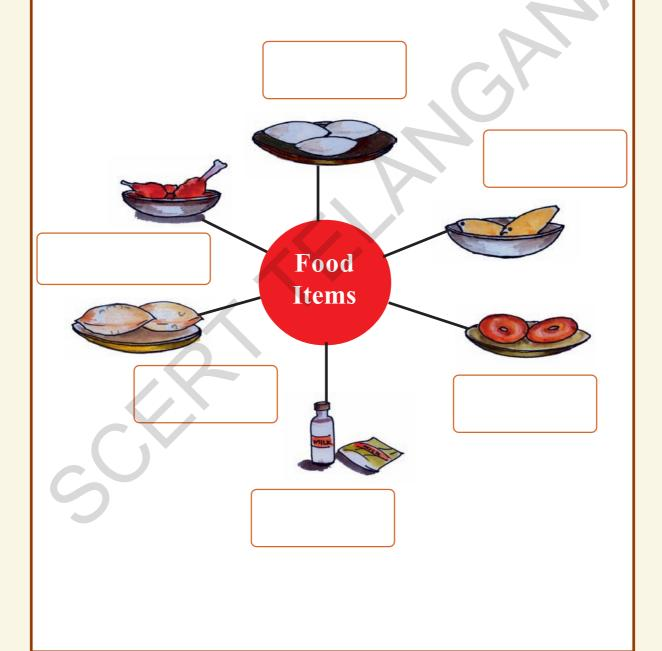




## **Food items**

#### Write names of the food items in the blanks.

chicken idli fish vada milk poori









# What do you see?










## Goodbye!









### Sing and dance

UVW, uvw
Do you know
Where they are?
'u' is there in umbrella,
'v' is there in van,
'w' is there in watch,
My friend.

They are hiding
In these words!
X' is in X-mas, my friend.
'y' is in yak and yellow.
'z' is in zoo and zebra.
Let me end here,
My dear friend.



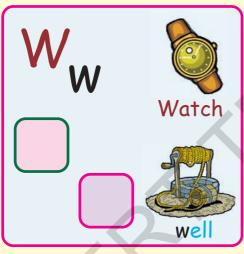


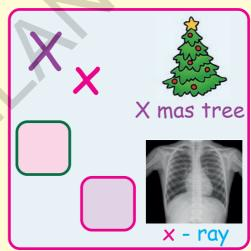


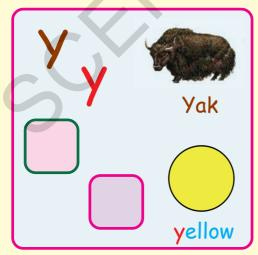
# Read and copy

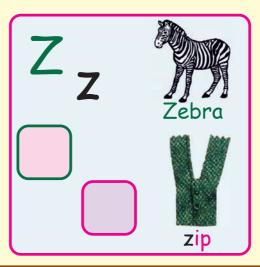
















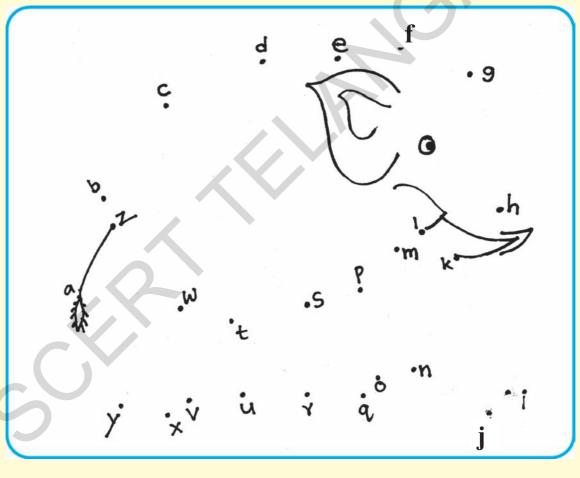






Join the dots from 'a'
to 'z' to get an animal
and colour it.
Write its name in the
given box.





•••••

