



Druzhba (Friendship) Part II

(Russian Language)

Standard XII

The Coordination Committee formed by G.R. No. Abhyas - 2116/ (Pra.Kra.43/16) SD - 4 Dated 25.4.2016 has given approval to prescribe this textbook in its meeting held on 30.01.2020 and it has been decided to implement it from the Academic Year 2020-21.



Druzhba (Friendship) Part II

(Russian Language)

STANDARD XII



Maharashtra State Bureau of Textbook Production and Curriculum Research, Pune.



Download DIKSHA App on your smartphone. If you scan the Q.R. Code on this page of your textbook, you will be able to access full text. If you scan the Q.R. Code provided, you will be able to access audio-visual study material relevant to each lesson, provided as teaching and learning aids.

First Edition : 2020 © Maharashtra State Bureau of Textbook Production and Curriculum Research, Pune - 411 004.

The Maharashtra State Bureau of Textbook Production and Curriculum Research reserves all rights relating to the book. No part of this book should be reproduced without the written permission of the Director, Maharashtra State Bureau of Textbook Production and Curriculum Research, 'Balbharati', Senapati Bapat Marg, Pune 411004.

Russian Language Committee :

Dr. Anagha Bhat-Behre, Chairperson Smt. Rohini Joshi, Member Smt. Megha Pansare, Member Shri. Hrishikesh Apte, Member Smt. Laxmi Mandalik, Member Shri. Anil Sathe, Member Shri. Santosh Pawar, Member-Secretary

Cover and Illustrations : Shri. Yashwant Deshmukh

Co-ordination Santosh J. Pawar I/c Special Officer for English

Production

Sachchitanand Aphale Chief Production Officer

Rajendra Chinderkar Production Officer

Shri. Rajendra Pandloskar Production Assistant

Publisher : Vivek Uttam Gosavi Controller Maharashtra State Textbook Bureau, Prabhadevi, Mumbai - 400 025.

Typesetting : DTP Section (Languages) Textbook Bureau, Pune.

Printer : Print Order No. : Paper : 70 GSM Creamwove



Preamble

WE, THE PEOPLE OF INDIA, having solemnly resolved to constitute India into a SOVEREIGN SOCIALIST SECULAR DEMOCRATIC REPUBLIC and to secure to all its citizens:

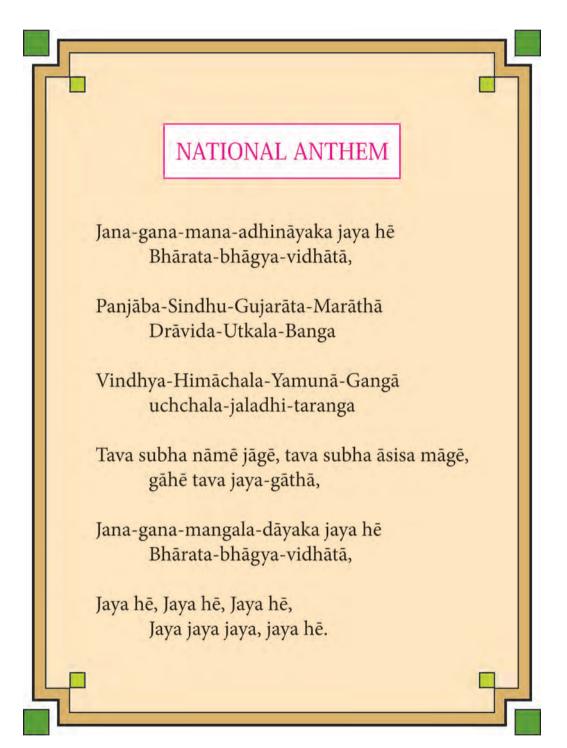
JUSTICE, social, economic and political;

LIBERTY of thought, expression, belief, faith and worship;

EQUALITY of status and of opportunity; and to promote among them all

FRATERNITY assuring the dignity of the individual and the unity and integrity of the Nation;

IN OUR CONSTITUENT ASSEMBLY this twenty-sixth day of November, 1949, do HEREBY ADOPT, ENACT AND GIVE TO OURSELVES THIS CONSTITUTION.



PLEDGE

India is my country. All Indians are my brothers and sisters.

I love my country, and I am proud of its rich and varied heritage. I shall always strive to be worthy of it.

I shall give my parents, teachers and all elders respect, and treat everyone with courtesy.

To my country and my people, I pledge my devotion. In their well-being and prosperity alone lies my happiness.

Preface

Dear Students,

A hearty welcome to you all in Standard XII. We are happy to place this Russian Language textbook in your hands.

The textbook for Russian language for the Standard XII, Druzhba Part II, takes the journey of learning Russian language further. The criteria determined for the competency in Russian language remain the same, viz learning something new based on previous knowledge and experience of mother tongue and/or second language, participatory learning, for example, working individually, with a partner or in a group, adequate use of ICT in the classroom, teacher's role as a facilitator and motivator, evaluation based on qualitative learning and consideration of general and specific objectives mentioned in the State and National Curriculum.

We have taken special care to simulate real life situations and focused on the communicative aspect of the language. The teachers are expected to encourage interaction in Russian on the basis of the situations described in the lessons.

The textbook equips the students to read simple texts, to write e-mails and messages, communicate in Russian in day-to-day situations. It also tries to generate awareness about Russia and Russian culture. This will definitely enhance the soft skill set of the student and it will also enhance his employability. Apart from these advantages, if the language being learnt is Russian, the language pedagogy itself lays down development of scientific temperament as a goal of the language learning process.

Learning Russian will make the students more cosmopolitan in their outlook, culturally more competent. It will also enhance their soft skills, enabling them work and interact with people coming from a different cultural background. Communication competence in a foreign language, namely Russian will give the learners an added advantage economically. They can actively use their competence to communicate with people over the language barrier and aim at expanding collaboration and the sphere of their economic activity. All in all, we hope that learning Russian will prove to be an enriching experience to the learners. With this hope, we launch the second part of the textbook.

Useful audio-video teaching-learning material given in each relevant part of the textbook will be available through the Q.R.Code and through the medium of App for additional information. It will be definitely useful for your studies.

We will be happy if you share your feelings about the contents of this book with us. We hope you enjoy studying it throughout the year.

Wish you all the best in your studies!

Pune

Date : 21 February 2020 Indian Solar Year : Phalgun 2, 1941

(Shri. Vivek Gosavi) Director Maharashtra State Bureau of Textbook Production and Curriculum Research, Pune.

Teacher's Pages

The present textbook for XIIth standard students learning Russian aims at developing the following four skills of the students, namely

- 1. Reading
- 2. Writing
- 3. Listening
- 4. Speaking

The competence in each of the above four aspects of language learning are closely related to each other and hence equal emphasis should be given to all the four of them. Today the aim of learning a language is being able to communicate (orally or in written form) in that language and also to be able to understand communication made (either orally or through writing) in that language.

These four skills of language acquisition are based on three aspects of language, namely phonetics, lexicon and grammar. Having a good grounding in phonetics helps learners to listen and quickly comprehend speech in that language. It also helps them improve their own diction and speak with reasonably good diction and pronunciation.

It is recommended that the teachers focus on the phonetic aspect of Russian initially, especially the first four to five weeks making the students read out loud, making the students do phonetic drills, paying attention to palatalization, stressed and de-stressed vowels, voiced and voiceless consonents and intonation of various types of sentences like narrative, interrogative and exclamatory. Some pointers are given in the textbook immediately after the alphabet. As fun element some tongue twisters are also given. (Especially for sounds that may be alien to learners from Maharashtra and also some for palatalization)

In this introductory course, the teachers can also introduce the learners to printed script and the cursive script. Since the learners are required to acquire a new script it is advised, that the teacher take a lot of practice by way of reading out loud exercises, Dictations, quizzes for finding words having similar sounds etc. The learners apart from acquiring new vocabulary learn to distinguish between animate and inanimate objects, genders of the nouns denoting these objects and their plurals. The grammatical constructions which are required to conduct day to day conversations include nouns and their forms in Nominative, Prepositional, Accusative, Dative, Instrumental and Genitive Cases, adverbs, adjectives, Demonstrative pronouns and their declensions as per gender and number, Verbs of both the aspects. (both transitive and intransitive, as also the verb of motion идти, ходить, ехать, ездить)

The vocabulary, which the learners are expected to acquire is given at the end of the text book. It consists of approximately 2000 words. Most of the words given in the vocabulary are used in the texts and the exercises. However there might be stray instances, where the words are not given in the vocabulary. The teachers are supposed to explain them

Language learning process also generates a tremendous curiosity about a different culture, different people. Keeping this in mind, we have provided a lot of visual and information stimulus to the learners. They should be encouraged to use the resources available on line and share them with friends.

Within the classroom, the teacher should adopt communicative approach, encourage dialogue and interaction. The teachers are expected to encourage speech in Russian within the classroom. The teachers should also initiate some extra mural activity like poetry recitation, wall journal, scrap book about Russia etc. This gives a lot of boost to the learners motivation and makes the language learning process more enjoyable.

Wishing you an innovative and enjoyable experience!

Statements of Competencies

Listening

- Student listens to the language pronunciations and tones attentively.
- Listens carefully and understands the different sounds of the language.
- Gets used to listening to specific information and sentences and learns to comprehend them.
- Listens and comprehends small poems in the target language.
- Understands general oral instructions.
- When expressed slowly and clearly, possibly with accompanying gestures and pictures a student is able to
- Understand, recognize and apply words and basic messages e.g. greetings, farewells, common expression of politeness.
- Understand and apply basic information like names, addresses, age, professions, countries, and nationalities.
- Understand and apply simple sentences spoken in day -to- day situations e.g. Restaurants, Asking Directions, Shopping, etc.
- Understand and apply the knowledge of numbers.
- Understand basic telephonic conversations.

Speaking

- Speak the words with correct phonetic transcription and tone.
- while speaking use the words fluently and correctly.
- Speak fluently, confidently on given topic for certain period of time and on certain situation.
- Gives answers to the asked questions.
- Narrates events, situations in brief.

A Student is able to:

- Introduce oneself and others.
- Converse on Meetings, farewells and Greeting phrases of basic politeness.
- Interact in a class- room situation and post queries for eg. Please repeat, can you go slowly etc.
- Describe an individual or thing using adjectives.
- Tell and ask time and describe one's daily routine and leisure time activities.
- Express likes and dislikes in all day- to- day situations.
- Express apologies and regrets.
- Have basic interaction in the various situations such as asking directions, Shopping, Asking for assistance
- Describe their workplace, house.
- Talk about their family and friends.
- Describe pictures

Reading

- Read aloud with correct pronunciation and tone.
- Appreciates clarity, precision, transparency in the given text at the time of reading.
- Reads the poems with correct rhythms.
- Learns to give correct pauses, breaks at the time of reading.
- Adopt correct reading strategies depending upon different types of texts and purpose of reading.
- Develop curiosity through effective reading.
 - A Student is able to:
- Understand and read numbers e.g. telephone nos, mobile nos, postal code
- Read and understand basic information in the menu cards, invitations, posters, visiting cards.
- Read and understand certain basic pictures.
- Read and understand medium difficulty level texts and solve questions based on the same.
- Read given poem with correct rhythm and pronunciation.

Writing

- To develop skill to write the Chinese characters correctly.
- · Follow correct stokes, stroke order while writing.
- Develop habit of writing coherently, concisely and clearly.
- Review and if necessary correct own written script for better.
- Attempts to different creative styles of writing like poems, texts, etc.
 - A student is able to
- Write very simple informal messages e.g. a text message or a note to tell someone when and where to meet.
- Write brief messages like postcards and birthday greetings.
- Write simple information about themselves e.g. name, age, address, and hobbies.
- Write simple descriptions of everyday objects e.g. colour and size of a vehicle, a brief description of their home.
- Fill in a questionnaire with personal details.
- · Complete gapped sentences using a word list of familiar words

* * *

CONTENTS

Sr. No	Title	Page No
	Alphabets	1
	Уро́к ноль (Revision Lesson)	2
1	Экску́рсия	6
2	В магази́не	17
3	В поликли́нике	29
4	В клу́бе	38
5	В рестора́не	46
6	Кани́кулы	59
7	Блины́	68
8	Тра́нспорт	78
1	ВЕСЁЛЫЙ ВЕ́ТЕР (Poem)	89
2	ЗАГА́ДКИ (Riddle)	91
	Grammar Annexure I	92
	Grammar Annexure II	98
	Лексика	116
	Russia Map	132

Notes

	The Russian Alphabet				
Printed	Hand	Name of letter	Similar English	Words	
A	written		sound	Printed	Handwritten
A a	Aa	a	ar in far	автобус	автобус
Бб	58	бэ	b in but	ба́бочка	вавотка
Вв	BB	ВЭ	v in voice	ваза	baza
Гг	Jr	ГЭ	g in get	глаз	глаз
Дд	Dg	ДЭ	d in day	ДОМ	дом
E e	Ee	e	ye in yet	европа	ebpona
Ëë	Ëë	ë	yo in York	ёлка	ёлка
Жж	Ж ж	ЖЭ	s in pleasure	жук	жук
3 3	32	ЗЭ	z in Zone	завод	zabog
Ии	Uu	И	ee in meet	игрушка	игрушка
Йй	Uŭ	и краткое	y in boy	йо́га	йога
Кк	Kr	ка	ck in back	ќаша	каша
Лл	As	ЭЛ	1 in lamp	лампа	лампа
Мм	Mu	ЭМ	m in man	метро	метро
Нн	HH	ЭН	n in note	нож	нож
0 0	00	0	o in port	огуре́ц	огурец
Пп	TIN	ПЭ	p in pet	павлин	павлин
Рр	Pp	эр	r in sorry	руба́шка	рубашка
C c	Сс	ЭС	s in sun	сыр	сыр
Тт	TILM	ТЭ	t in ten	тигр	тигр
Уу	3 y	у	oo in moon	у́лица	улица
Φφ	фф	эф	f in fine	футбол	футбол
Хх	$\mathcal{X}x$	xa	ch in loch	хлеб	хлеб
Цц	Uf up	ЦЭ	tz in quartz	цветок	цветок
Чч	Y r	ЧЭ	ch in chat	часы	гасы
Шш	Ulu	ша	sh as in shall	ша́хматы	шахматы
Щщ	Ul us	ща	sch as in borsch	щётка	щётка
Ъъ	~8	твёрдый знак	No sound		
Ыы	bl	Ы	I in ill		
Ьь	6	мя́гкий знак	No sound		
Ээ	Ээ	Э	e in ten	экра́н	экран
Юю	2010	Ю	you in youth	юбка	юбка
Яя	I a	R	ya as in yard	я́блоко	яблоко

Урок ноль (Revision Lesson)

1. Let us see how well we can answer in Russian.

Как вас зовут? Как ваше имя?

Как дела? Кто вы? Где вы живёте? Вы учитесь или работаете?

Кого вы встречаете в колледже?

Когда вы обе́даете?

Что вы делаете вечером?

Хотите ехать в Россию? Куда? Почему?

Чья это ручка? Чьи это книги?

Где находится красная площадь?

О ком вы говорите?

Что вы видите? Кого вы видите? Кого нет здесь?

Какой это дом? Какая это комната?

Как мы говорим по-русски? Правильно? Хорошо?

2. Guess the question on which the following answers are given:

_

_ Э́то кни́га " Дру́жба ".

_

_ Алексе́й говори́т по-ру́сски отли́чно.

3. My mother's key board has become old. It does not type all the letters.

Help me guess the correct words.

Со́- не -ный круг Не́б- вок -у́г, Э́то рис- нок мал -чи́ -ки На́рис -вал он на листке́, И под -иса́л в уго -ке́.



4. Can you help me put the stress marks? That will make it easy for me to read them with correct pronunciation.

красная площадь, Москва, Алексей, учебник, мобильник, рюкзак

5. Add up the numbers in Russian. Depending on the score, you will be able to find what sort of a person you are: *серьёзный, умный, сильный, весёлый, до́брый*.

	да	нет	о́чень	не очень
1.Вы любите смотреть фильмы?	4	3	2	1
2.Вы любите слушать радио?	1	4	3	2
3.Вы любите футбол?	1	2	4	3
4.Вы любите книги?	2	1	3	4
5.Вы любите математику?	2	3	4	1
6.Вы любите историю?	3	4	2	1
7. Вы любите отдыхать?	4	3	1	2
8. Вы любите работать?	3	2	3	2

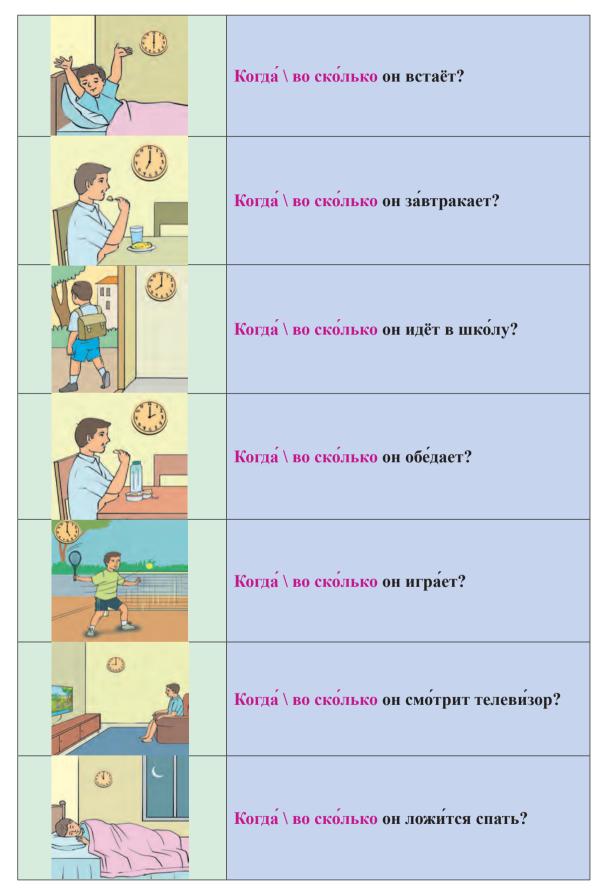
Now you can see what sort of a person you are as per your score:

Score	Qualities
20>	Вы умный, сильный, добрый человек.
20<	Вы умный, серьёзный человек.
15<	Вы серьёзный, сильный человек.
15>	Вы весёлый челове́к


6. Do you know how to fill up the form in Russian?

Анке́та		
И́мя		
Óтчество (father's name)		
Фамилия		
Пол (gender)		
Место рождения		
Год рождения		
Национальность		
Образова́ние (education)		
Родной язык		
А́дрес		
Телефо́н		

7. Observe the picture and answer the questions.



8. Do you know **4TO ЭTO**?



9. Do you know how many seasons are there in Russia? Find out about them. Take a look at the pictures below and identify the season in the picture.





5