

The Constitution of India

Chapter IV A

Fundamental Duties

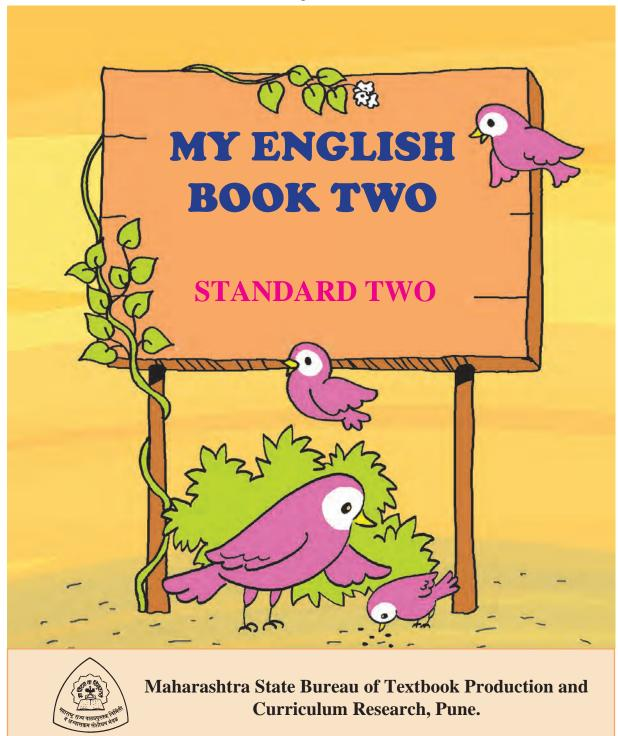
ARTICLE 51A

Fundamental Duties- It shall be the duty of every citizen of India-

- (a) to abide by the Constitution and respect its ideals and institutions, the National Flag and the National Anthem;
- (b) to cherish and follow the noble ideals which inspired our national struggle for freedom;
- (c) to uphold and protect the sovereignty, unity and integrity of India;
- (d) to defend the country and render national service when called upon to do so;
- (e) to promote harmony and the spirit of common brotherhood amongst all the people of India transcending religious, linguistic and regional or sectional diversities, to renounce practices derogatory to the dignity of women;
- (f) to value and preserve the rich heritage of our composite culture;
- (g) to protect and improve the natural environment including forests, lakes, rivers and wild life and to have compassion for living creatures;
- (h) to develop the scientific temper, humanism and the spirit of inquiry and reform;
- (i) to safeguard public property and to abjure violence;
- (j) to strive towards excellence in all spheres of individual and collective activity so that the nation constantly rises to higher levels of endeavour and achievement:
- (k) who is a parent or guardian to provide opportunities for education to his child or, as the case may be, ward between the age of six and fourteen years.



The Coordination Committee formed by G.R. No. Abhyas - 2116/(Pra.Kra.43/16) SD - 4 Dated 25.4.2016 has given approval to prescribe this textbook in its meeting held on 19.03.2019 and it has been decided to implement it from the Academic Year 2019-20.





The digital textbook can be obtained through DIKSHA App on a smartphone by using the Q. R. Code given on title page of the textbook and useful audio-visual teaching-learning material of the relevant lesson will be available through the Q. R. Code given at the end of each lesson of this textbook.

First Edition: 2019 © Maharashtra State Bureau of Textbook Production and

Second Reprint: 2021 Curriculum Research, Pune - 411 004.

The Maharashtra State Bureau of Textbook Production and Curriculum Research reserves all rights relating to the book. No part of this book should be reproduced without the written permission of the Director, Maharashtra State Bureau of Textbook Production and Curriculum Research, 'Balbharati', Senapati Bapat Marg, Pune 411004.

English Language Committee:

Smt. Hemalata Honwad, Chairperson

Dr Rohit Kawale, Member

Dr. Manjushree Sardeshpande, Member

Dr Shruti Chaudhary, Member

Shri. Shridhar Nagargoje, Member

Dr Muktaja Mathkari, Member

Dr. Dipak Damodare, Member

Dr. Ibrahim Nadaf, Member

Dr. Sangita Ghodake, Member

Smt. Arundhati Garud, Member

Shri. Santosh Pawar, Member-Secretary

Cover: Shri. Yashvant Deshmukh

Illustrations: Reshma Barve,

Manoj Pawar

Co-ordination:

Santosh J. Pawar

Assistant Special Officer English

Production:

Sachchitanand Aphale

Chief Production Officer

Vinod Gawade

Production Officer

Mitali Shitap

Assistant Production Officer

Publisher:

Vivek Uttam Gosavi

Controller

Maharashtra State

Textbook Bureau,

Prabhadevi,

Mumbai - 400 025.

Study Group Members:

Smt. Sanjivani Pawar

Smt. Ashfiya Siddiqui

Smt. Harsha Chavan

Smt. Mangala Barave

Shri. Nilesh Kedare

Shri. Pradip Patil

Smt. Manjusha Bodele

Shri. Rahul Surwase

Smt. Vinita Narang

Smt. Neelima Patil

Shri. Gajanan Bodhe

Dr. Godavari Ugale

Shri. Sultanchaand Shaikh

Smt. Pooja Thakare

Smt, Manasi Bhosale

Shri. Jagdish Kumbhar

Smt. Preeti Khandelwal

Smt. Renu Dhotre

Smt. Suwarna Kulkarni

Smt. Meenakshi Kharatmol

Shri. Narayan Mangalaram

Shri. Rakesh Salunkhe

Shri. Santosh Natikar

Shri. Zuber Kazi

Smt. Jayanti Jog

Dr. Deepali Deshmukh

Shri. Pavankumar Korde

Smt. Anita Marathe

Smt. Gourangi Sawant

Smt. Anjali Awadhutkar

Smt. Amruta Naik

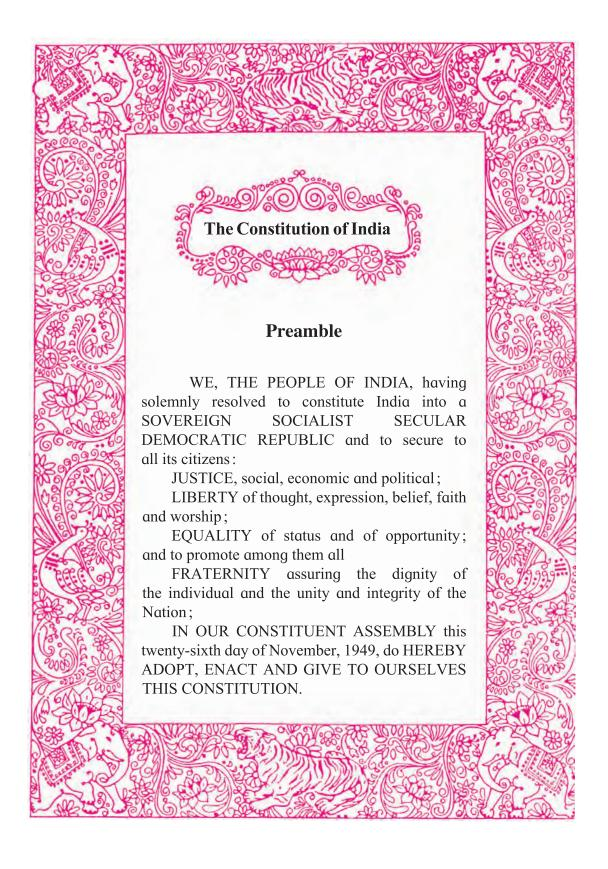
Typesetting: DTP Section (Languages)

Textbook Bureau, Pune.

Printer: M/s Rajmudra Offset, Aurangabad

Print Order No. : N/PB/2021-22/(30,000)

Paper: 70 GSM Creamwove



NATIONAL ANTHEM

Jana-gana-mana-adhināyaka jaya hē Bhārata-bhāgya-vidhātā,

Panjāba-Sindhu-Gujarāta-Marāthā Drāvida-Utkala-Banga

Vindhya-Himāchala-Yamunā-Gangā uchchala-jaladhi-taranga

Tava subha nāmē jāgē, tava subha āsisa māgē, gāhē tava jaya-gāthā,

Jana-gana-mangala-dāyaka jaya hē Bhārata-bhāgya-vidhātā,

Jaya hē, Jaya hē, Jaya hē, Jaya jaya jaya, jaya hē.

PLEDGE

India is my country. All Indians are my brothers and sisters.

I love my country, and I am proud of its rich and varied heritage. I shall always strive to be worthy of it.

I shall give my parents, teachers and all elders respect, and treat everyone with courtesy.

To my country and my people, I pledge my devotion. In their well-being and prosperity alone lies my happiness.

Preface

Dear Children,

I am sure you enjoyed learning from and reading, 'My English Book One' in Standard One. A warm welcome to Standard Two now! We are looking forward to seeing your bright and happy faces when you receive 'My English Book Two' in Standard Two this year. We are happy to place this textbook 'My English Book Two' in your hands.

You learnt wonderful songs, rhymes and poems in Standard One. You listened to interesting stories and enacted those in the classroom and at home too. You were thoroughly engaged in doing the interesting activities given in the book.

Well, this year, too, you are going to have plenty of fun while learning English. This textbook is a treasure box, full of interesting stories of birds, animals, boys and girls, parents and grandparents. The poems and stories talk to you about the real world as well as the imaginary worlds of insects and trees, of children and their dreams. There are many opportunities for you to relate to those worlds. There are many language games and activities.

You will learn new words and how to trace and then write them. You will have fun matching pictures with the words, reciting and learning poems. You will learn to ask right questions to guess the answers. You will love the colourful pictures too. I am sure you will enjoy everything about this book. Q. R. Codes have been given to songs, stories, poems, picture reading and other activities too.

I am sure by the end of the year, you will be ready and looking forward to the next year's My English Book.

Wishing you all the best for your studies.

Pune

Date: 6 April, 2019


Gudhi Padva Indian Solar Year : 16 Chaitra, 1941 (Dr Sunil Magar)

DirectorMaharashtra State Bureau of Textbook
Production and Curriculum Research, Pune.

For the Teachers

We have introduced English language in Standard One through simple language and variety of activities. We have focused on developing interest and confidence in English language among the children.

- Give the students maximum practice of the rhymes and songs with (1) rhythm and actions and proper pronunciation, throughout the year.
- (2) Give practice of the greetings, requests, commands and simple instructions for conversation according to the situations in pair or group work.
- (3) Prepare various types of teaching aids and models to enrich children's vocabulary and give visual exposure to them as well.
- (4) Encourage children to use simple words, phrases, expressions in English inside and outside the classroom regularly.
- (5) Help children to develop their reading and writing skills through preparatory activities.
- (6) Conduct various types of activities and language games throughout the year for reinforcement of the content they have learnt.
- (7) Revise all the activities at the end of each unit.
- (8) Use e-learning material to develop language skills.
- Make maximum use of simple and easy English in and around the (9) classroom. Mother tongue of the children can be used if necessary.
- (10) Use simple instructions while teaching.



for reading and writing.

There are plenty of illustrations and activities in this book. The activities are quite interesting and easy. They will motivate children to think independently. You are expected to make use of these as often as possible.

Please make sure to follow these guidelines.

- 1. Encourage children to speak in English.
- 2. Please make sure to repeat the activities that children like and enjoy.
- 3. Please do not focus on pointing out children's mistakes.
- 4. It is alright if they do not answer in complete sentences. Please encourage them by accepting their answers in one or two words in their home language or non-verbal responses.
- 5. Do not expect them to write spellings of the words at this stage or to learn them by heart. Maximum exposure to the whole words will help children in learning new words happily.

The following are the activities given in the textbook.

Poems

Most of the poems can be enacted and sung by children. The actions in the illustrations are guidelines to help you. You should recite/sing each and every line of the poem clearly and slowly first, then children may follow you line by line. Children will learn these poems well by repetition. You should use the pictures to chat with children about the poems so that they understand the themes of the poems.

Stories

Listening to a story, reading and then enacting it form a significant part of the process of language learning.

It helps in developing vocabulary, building confidence to speak in English. Children thoroughly enjoy participating in the performance of stories and dialogues. It helps them to construct and say short sentences in English. You need to create opportunities for children to perform in front of their own class, the school assembly or the visitors and guests.

Picture Reading

There are pictures which will help you to use and revise words, phrases, sentences and dialogues.

Picture Story

You can chat with the children with the help of the pictures in the story and make sure that they understand it well. You may use the pictures to encourage children to say the dialogues and narration in English repeatedly. You can dramatize the picture-stories by forming groups of children. Children enjoy these and so you can repeat this activity as many times as you can. Various types of puppets can be used to make the story interesting.

Conversations / Dialogues

You need to explain the theme of the dialogue to children, with the help of the pictures in the book. You can also build dialogues based on different situations in the classroom. (for example: May I? I like to, I don't like to) You may ask children to form pairs or groups and encourage them to practise.

A variety of dialogues included in the textbook will be helpful to you while children put in effort to speak in English in the classroom. The themes of the dialogues are simple and appropriate for their age group. They include themes such as-greeting someone, polite requests, seeking information etc. You need to see that children use these dialogues in their day-to-day conversation in the school.

Vocabulary Enrichment

You should use pictures, stories, picture-stories to enrich children's vocabulary. The words used in the textbook are from children's immediate surroundings. Please be sure to prepare and keep flash cards ready for the whole academic year.

Avoid giving emphasis on spellings of words. Children should read every word as a whole word. Sight reading of these words should be practised regularly.

Listen and act

During this activity, children are expected to comprehend simple instructions given in English and act accordingly. You need to give practice of these activities again and again to achieve the objective. Gradually and after sufficient practice, children should be encouraged to give simple instructions to each other instead of the teacher.

Listen, repeat and speak

There are several examples included in the book to encourage children to speak about themselves about their likes, dislikes, personal needs etc. in simple and short sentences. You should gather each and every child's personal information (for example: names of their family members, names of their friends, their likes and dislikes etc.). You also need to make sure that every child is able to give this basic information about herself / himself in simple sentences.

Look and say

These activities are designed to help children to learn to read and prepare them for writing.

Flash cards

Flash cards are fun and help in learning and revising new vocabulary and phrases.

Reading time

The activities like 'word basket' are designed to develop phonemic awareness in the learners. Here the learners are expected to develop the ability to hear, identify and associate the sounds with the letters. The goal of these phonemic awareness activities is to enable the beginning readers to decode new words by sounding them out or by blending the sound —letter patterns.

Tracing and writing

The development of handwriting skills (letter formation, sizing, spacing, alignment, etc.) begins with being able to copy simple shapes. Children who are able to copy basic prewriting shapes will be able to copy significantly more letters. The learners should be encouraged to trace the letters in four line format so that they understand the dimensions of the letters.

In this book, specific pronunciations of a,e,i,o,u have been given in Devnagari script. Other language medium school teachers may use their own language script instead of \Im , ∇ , \Im , \Im respectively.

My English Book Two - Standard Two - Learning Outcomes

Learning Outcomes Suggested Pedagogical Processes The learner -The learner may be provided opportunities in pairs/groups/ individually and encouraged to -02.17.01 Recites, sings and enjoys listening to • sing or recite songs or poems or rhymes songs, rhymes with actions. together with action. 02.17.02 Understands sequence of stories and • listen to stories and humorous incidents and events. interact and respond in English or in home 02.17.03 Expresses verbally her or his opinion language. and asks questions about the characters, • ask simple questions, for example, on storyline etc. in English or in home characters, places, the sequence of events in language. the story, etc. (Ensure clear lip movement for 02.17.04 Writes a few words, phrases, short the children with hearing impairment.) sentences, in response to poems and • respond orally in home language or English or stories. sign language or other non-verbal expressions. 02.17.05 Uses stock expressions in face to face • write 2-3 simple sentences about stories or interactions in the classroom or in the surroundings. • look at scripts in a print rich environment like newspapers, tickets, posters etc. 02.17.06 Identifies different shapes, sizes, colours, weight, texture etc. develop phonemic awareness through activities focusing on different sounds, 02.17.07 Uses pronouns related to gender emerging from the words in stories and texts. like 'his/her', 'he/she', 'it' and other pronouns like 'this/that', 'here/there', • listen to short texts from children's section of newspapers, read out by the teacher. • listen to instructions and draw a picture or do 02.17.08 Uses prepositions like, 'before', different actions. 'between' etc. • speak and write English, talk to their peers in 02.17.09 Listens carefully and repeats words, English about festivals and events at home phrases and sentences. and school. 02.17.10 Speaks about herself/himself. • enrich vocabulary in English mainly through 02.17.11 Identifies and tells numerals up to 50. telling and repeating stories and folk tales. 02.17.12 Reads and understands familiar words • use appropriately pronouns related to gender such as 'he', 'she', 'his', 'her', and at sight. demonstrative pronouns such as 'this', 'that', 02.17.13 Expresses their personal needs, feelings 'these', 'those'; and prepositions such as etc. 'before', 'between' etc. 02.17.14 Listens and follows instructions. • read cartoons/ pictures/comic strips with or 02.17.15 Narrates a story with the help of the without words independently. clues or pictures. • write 2-3 sentences describing common events using adjectives, prepositions and sight words 02.17.16 Composes and writes simple, short

sentences with space between letters

and words.

like "This is my dog. It is a big dog. It runs

behind me."

Inside the Book...

Unit One

- 1.1 Bounce a Ball
- 1.2 Activity Time
- 1.3 Let's Speak
- 1.4 Let's Revise
- 1.5 Fun with Alphabet
- 1.6 Activity Time
- 1.7 Let's Speak
- 1.8 Word Basket
- 1.9 Learning Letters
- 1.10 Animal Song
- 1.11 Reading Time

Unit Two

- 2.1 Birds can Fly
- 2.2 Activity Time
- 2.3 Let's Speak
- 2.4 The Lion and the Mouse
- 2.5 Word Basket
- 2.6 Learning Letters
- 2.7 Tony Tinker
- 2.8 Activity Time
- 2.9 Let's Speak
- 2.10 Numbers 11 to 20
- 2.11 The Visit to Grandmother

Unit Three

- 3.1 Action Song
- 3.2 Activity Time
- 3.3 Let's Speak
- 3.4 Word Basket
- 3.5 Know the Occupations
- 3.6 ZOOM, ZOOM, ZOOM
- 3.7 Let's Speak
- 3.8 Word Basket
- 3.9 Learning Letters
- 3.10 Fun with Letters
- 3.11 Reading Time

Unit Four

- 4.1 The Squirrel
- 4.2 Calender
- 4.3 Let's Speak
- 4.4 Who is Better ?
- 4.5 Word Basket
- 4.6 Learning Letters
- 4.7 Crossing the Road
- 4.8 Activity Time
- 4.9 Let's Speak
- 4.10 Word Building
- 4.11 Reading Time