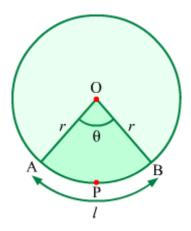
Areas Related to Circles

Length of Arc and Area of Sector of Circle

Some important formulae to remember are:



Area of a sector of angle
$$\theta = \frac{\theta}{360} \times \pi r^2$$

In case of quadrant, θ = 90°. Therefore,

Area of a quadrant
$$=\frac{90}{360} \times \pi r^2 = \frac{1}{4}\pi r^2$$

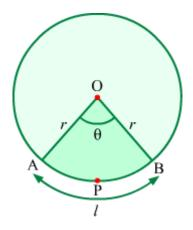
In case of semicircle, θ = 180°. Therefore,

Area of a semicircle
$$=\frac{180}{360} \times \pi r^2 = \frac{1}{2}\pi r^2$$

Length of an arc of a sector of angle $\theta = \frac{\theta}{360} \times 2\pi v$

Perimeter of a Sector = l+2rl+2r

Relation between the area of sector and the length of an arc: Look at the following figure.



Here, O is the centre of the circle of radius r and APB is an arc of length l.

Clearly, measure of arc APB = Central angle = θ

Let the area of sector OAPB be A.

Now, we have

$$l = \frac{\theta}{360} \times 2\pi r \dots (1)$$

And
$$A = \frac{\theta}{360} \times \pi r^2$$

$$\Rightarrow A = \frac{1}{2} \times \left(\frac{\theta}{360} \times 2\pi r\right) \times r$$

$$\Rightarrow A = \frac{1}{2} \times l \times r \qquad [Using (1)]$$

$$\Rightarrow A = \frac{r}{2} \times l$$

$$\therefore$$
 Area of sector $=\frac{\text{Radius}}{2} \times \text{length of arc}$

From length of arc and area of corresponding sector, we can also conclude that.

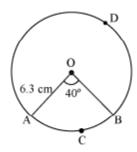
$$\frac{\theta}{360} = \frac{l}{2\pi r} = \frac{A}{\pi r^2}$$

These formulae are very helpful to calculate various attributes related to circle.

Let us solve some examples to learn the concept better.

Example 1: Find the area of the sectors OACB and OADB. Also find the length of the

arc ACB. (Take
$$\pi = \frac{22}{7}$$
)



Solution:

Given, radius of the circle, r = 6.3 cm

Angle of sector OACB, θ = 40°

$$\cdot$$
 Area of sector OACB = $rac{ heta}{360} imes \pi r^2$

 θ 360× π r2

$$=\frac{40^{\circ}}{360^{\circ}}\times\frac{22}{7}\times(6.3)^{2}$$

 $= 13.86 \text{ cm}^2$

And, area of sector OADB = πr^2 – area of the sector OACB

$$=\frac{22}{7}\times(6.3)^2-13.86$$
 cm²

 $= 124.74 - 13.86 \text{ cm}^2$

 $= 110.88 \text{ cm}^2$

Length of arc ACB = $=\frac{\theta}{360} \times 2\pi r$

$$=\frac{40^{\circ}}{360^{\circ}} \times 2 \times \frac{22}{7} \times 6.3$$
 = 4.4 cm

Example 2: Find the area swept by the hour hand of length 10 cm of a clock when it moves from 2 p.m. to 4 p.m. Also find the length covered by the tip of the hour hand during that time. (Take π =3.14)

Solution:





When an hour hand moves from 2 p.m. to 4 p.m., it moves for 2 hours.

The hour hand takes 12 hours to complete 1 rotation i.e., to rotate 360°.

In 1 hour, it will rotate =
$$\frac{360^{\circ}}{12} = 30^{\circ}$$

In 2 hours, it will rotate = $30^{\circ} \times 2 = 60^{\circ}$

Therefore, when it moves from 2 p.m. to 4 p.m., it sweeps an area equal to the area of a sector of angle 60° .

Radius of this sector = length of the hour hand = 10 cm

$$\therefore \text{Area swept} = \frac{60^{\circ}}{360^{\circ}} \times 3.14 \times 10^{2}$$

= 52.33 cm² (approx.)

Length covered by the tip = $\frac{60^{\circ}}{360^{\circ}} \times 2 \times 3.14 \times 10$

= 10.47 cm (approx.)

Example 3: If the area and length of the arc of a sector are $\frac{224}{3}\pi$ cm² and $\frac{26}{3}\pi$ cm respectively, then find out the radius of the circle and the angle of sector.

Solution:

Let r be the radius of the circle and θ be the angle of sector.

It is given that the area of the sector is $\frac{224}{3}\pi$ cm².

$$\Rightarrow \frac{\theta}{360} \times \pi r^2 = \frac{224}{3}\pi \dots (1)$$

Also, the length of the arc is $\frac{28}{3}\pi$ cm.

$$\Rightarrow \frac{\theta}{360} \times 2\pi r = \frac{28}{3}\pi \dots (2)$$

On dividing Equation (1) with Equation (2), we obtain

$$\frac{\frac{\theta}{360} \times \pi r^2}{\frac{\theta}{360} \times 2\pi r} = \frac{\frac{224}{3}\pi}{\frac{28}{3}\pi}$$

$$\frac{r}{2} = 8$$

$$r = 2 \times 8 = 16$$
 cm

On putting the value of r in equation (1), we obtain

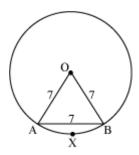
$$\frac{\theta}{360} \times \pi r^2 = \frac{224}{3} \pi$$

$$\frac{\theta}{360} \times \pi \times 16^2 = \frac{224}{3}\pi$$

$$\theta = \frac{224}{3} \times \frac{360}{256} = 105$$

Thus, the radius of the circle is 16 cm and the angle of the sector is 105°.

Example 4: Find the area of the sector OAXB and length of the arc AXB for the given figure.



Solution:

In the figure, OA = AB = OB (All are of length 7 cm)

Hence, ΔOAB is an equilateral triangle.

$$\Rightarrow \theta = 60^{\circ}$$

Area of the sector =
$$\frac{60^{\circ}}{360^{\circ}} \times \frac{22}{7} \times 7 \times 7 = \frac{77}{3} = 25\frac{2}{3}$$
 cm²

$$Length of the arc = \frac{60^{\circ}}{360^{\circ}} \times 2 \times \frac{22}{7} \times 7 = \frac{22}{3} = 7\frac{1}{3} cm$$

Example 5: A truck has two wipers which do not overlap and each wiper has a blade of length 28 cm sweeping through an angle of 90°. What is the total area cleaned at each sweep of the blades?

Solution:

It is clear that each wiper sweeps a quadrant of a circle of radius 28 cm.

Area cleaned at each sweep = $\frac{1}{4}\pi r^2$

$$=\frac{1}{4} \times \frac{22}{7} \times 28 \times 28 \text{ cm}^2$$

= 616 cm²

Example 6: Radius of a circle is 14 cm. What is the area of the sector corresponding to the arc of length 20 cm?

Solution:

Radius of circle (r) = 14 cm

Length of arc (I) = 20 cm

 \therefore Area of sector (A) = $\frac{r}{2} \times l$

 \Rightarrow Area of sector (A) = $\frac{14}{2} \times 20 \text{ cm}^2$

 \Rightarrow Area of sector (A) = 140 cm²

Example 7: Area of a sector of a circle whose radius is 12 cm is 132 cm². Find the measure of central angle and length of the corresponding arc.

Solution:

Area of sector (A) = 132 cm^2

Radius of circle (r) = 12 cm

Let the measure of central angle be θ and length of arc be l.

Now, we have

$$\frac{\theta}{360} = \frac{A}{\pi r^2}$$

$$\Rightarrow \frac{\theta}{360} = \frac{132}{\left(\frac{22}{7}\right)(12)^2}$$

$$\Rightarrow \theta = 360 \times \frac{132 \times 7}{22 \times 12 \times 12}$$

$$\Rightarrow \theta = 105$$

Thus, the central angle measures 105°.

Also, we have

$$A = \frac{r}{2} \times l$$

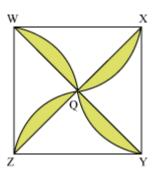
$$\Rightarrow l = \frac{2A}{r}$$

$$\Rightarrow l = \frac{2 \times 132}{12} \text{ cm}$$

$$\Rightarrow l = 22 \text{ cm}$$

Area Of Segment Of A Circle

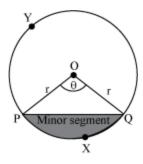
There is a design on a square window glass as shown below.



The shaded portion is coloured yellow. They are the segments of a circle whose radius is 7 cm and the angle of the sector is 90° . Rest all the portion is transparent. Can we calculate the area of the shaded portion?

To calculate the area of the shaded portion, we should know how to calculate the area of segments of the circle.

Firstly, let us know the formula to find the area of the segment of a circle.



The above figure shows a circle with radius r. OPXQ is a sector of the circle. The angle of sector is θ . PXQP is a segment of the circle.

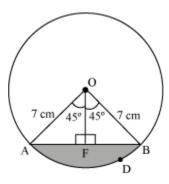
From the figure, we can see that

Area of the segment PXQP = area of the sector OPXQ - area of the triangle OPQ

$$=\frac{\theta}{360} \times \pi r^2$$
 - area of $\triangle OPQ$

Using this formula, we can calculate the area of the shaded portion in the figure discussed in the beginning.

In that figure, the radius of the circle is given as 7 cm and angle of the sector 90°. To calculate the area of the shaded portion, we will calculate the area of each segment. Let us draw the circle whose segment has been shown in the given figure. On drawing the circle, we obtain the following figure.



The sector has the angle 90° at the centre, i.e. \angle AOB = 90° .

Let us draw a perpendicular from 0 to AB, i.e. $OF^{\perp}AB$.

Now in \triangle OAF and \triangle OBF,

OA = OB (radius of the circle)

$$\angle$$
OFA = \angle OFB (both 90°)

By RHS Congruence rule,

 $\Delta OAF \cong \Delta OBF$

Therefore, AF = BF =
$$\frac{1}{2}$$
 AB (by CPCT)

And
$$\angle AOF = \angle BOF = \frac{1}{2} \angle AOB$$
 (by CPCT)

$$=\frac{1}{2} \times 90^{\circ} = 45^{\circ}$$

We know,

$$\frac{OF}{AO} = \cos \angle AOF$$

$$\Rightarrow \frac{OF}{7} = \cos 45^{\circ}$$

$$\Rightarrow \frac{OF}{7} = \frac{1}{\sqrt{2}}$$

$$\Rightarrow$$
 OF = $\frac{7}{\sqrt{2}}$ cm

$$\frac{AF}{OA} = \sin \angle AOF$$

$$\Rightarrow \frac{AF}{7} = \sin 45^{\circ}$$

$$\Rightarrow \frac{AF}{7} = \frac{1}{\sqrt{2}}$$

$$\Rightarrow$$
 AF = $\frac{7}{\sqrt{2}}$ cm

But we know that

$$AF = \frac{1}{2}AB$$

$$\Rightarrow$$
 AB = 2 AF

$$=2\times\frac{7}{\sqrt{2}}$$
 cm

$$= 7\sqrt{2}$$
 cm

In ΔΟΑΒ,

Base =
$$7\sqrt{2}$$
 cm

And corresponding height = $\frac{7}{\sqrt{2}}$ cm

Thus, area of $\triangle OAB = \frac{1}{2} \times base \times height$

$$= \frac{1}{2} \times 7\sqrt{2} \times \frac{7}{\sqrt{2}}$$

$$=\frac{49}{2}$$
 cm²

Given, r = 7 cm

Thus, area of sector OADB = $\frac{\theta}{360} \times \pi r^2$

$$= \frac{90}{360} \times \frac{22}{7} \times 7^2 \text{ cm}^2$$
$$= \frac{77}{2} \text{ cm}^2$$

Therefore, area of the minor segment ADB

= Area of sector OADB – area of ΔOAB

$$= \left(\frac{77}{2} - \frac{49}{2}\right) \text{ cm}^2$$

$$= \frac{77 - 49}{2} \text{ cm}^2$$

$$= \frac{28}{2} \text{ cm}^2$$

$$= 14 \text{ cm}^2$$

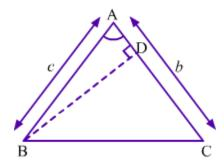
We have calculated the area of one such segment. But we have 4 such segments.

Thus, the area of shaded portion is 56 cm².

It can be seen that it was a very lengthy process to find the area of triangle in the above discussed case.

The area of triangle can be calculated in the other way as well. Let us see how.

Let us consider \triangle ABC such that AB = c and AC = b.



BD is perpendicular to AC. Thus, BD is the height of ΔABC corresponding to base AC.

In right-angled triangle ΔADB , we have

$$\sin A = \frac{BD}{AB}$$

$$\Rightarrow$$
 BD = AB sin A

$$\Rightarrow$$
 BD = $c \sin A$

Now,

Area of
$$\triangle ABC = \frac{1}{2} \times Base \times Height$$

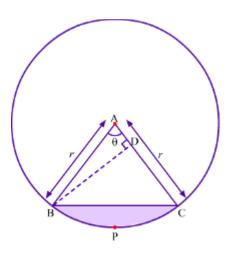
$$\Rightarrow$$
 Area of \triangle ABC = $\frac{1}{2} \times$ AC \times BD

$$\Rightarrow$$
 Area of \triangle ABC = $\frac{1}{2} \times b \times (c \sin A)$

$$\Rightarrow$$
 Area of \triangle ABC $=\frac{1}{2}bc \sin A$

Similarly, we can find the area of the triangle inside the circle.

Look at the following figure.



Here, AB = c = r, AC = b = r and $\angle A = \theta$.

$$\therefore$$
 Area of $\triangle ABC = \frac{1}{2}bc \sin A$

$$\Rightarrow$$
 Area of \triangle ABC $=\frac{1}{2} \times r \times r \times \sin \theta$

$$\Rightarrow$$
 Area of \triangle ABC $=\frac{1}{2}r^2\sin\theta$

It can be seen that the area of triangle is in the form of radius of circle and central angle.

For this figure, area of the segment BPC can be calculated as follows:

Area of segment BPC = Area of sector ABPC – Area of \triangle ABC

$$\Rightarrow$$
 Area of segment BPC = $\frac{\theta}{360} \times \pi r^2 - \frac{1}{2} r^2 \sin \theta$

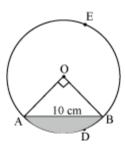
$$\therefore$$
 Area of segment $= r^2 \left(\frac{\pi \theta}{360} - \frac{\sin \theta}{2} \right)$

Using this formula, we can easily find the area of segment of circle of given radius.

Let us solve some examples to understand this concept better.

Example 1: Find the area of the segment ADB and AEB in the following figure.

(Take $\pi = 3.14$)



Solution:

In the above figure, chord AB = 10 cm and \angle AOB = 90°.

Now, we have to find out the radius of the circle.

We know that OA = OB (radii of the same circle)

 \triangle OAB is right-angled triangle as \angle AOB = 90°.

By using Pythagoras Theorem, we obtain

$$OA^2 + OB^2 = AB^2$$

$$OA^2 + OA^2 = AB^2$$

$$20A^2 = 10^2$$

$$20A^2 = 100$$

$$OA^2 = 50$$

$$OA = \sqrt{50} = 5\sqrt{2} \text{ cm}$$

Hence,
$$r = 5\sqrt{2}$$
 cm and $\theta = 90^{\circ}$

Area of minor segment ADB = Area of sector OADB - Area of \triangle OAB

$$=\frac{\theta}{360} \times \pi r^2 - \frac{1}{2} \times OA \times OB$$

$$=\frac{90}{360} \times 3.14 \times (5\sqrt{2})^2 - \frac{1}{2} \times 5\sqrt{2} \times 5\sqrt{2}$$

$$=\frac{1}{4} \times 3.14 \times 50 - 25$$

$$= 39.25 - 25$$

$$= 14.25 \text{ cm}^2$$

Area of the major segment AEB = πr^2 – area of the minor segment ADB

$$=3.14\times(5\sqrt{2})^2-14.25$$

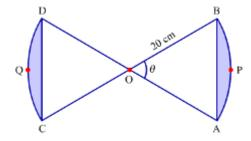
$$=3.14\times50-14.25$$

$$=157-14.25$$

$$=142.75 \,\mathrm{cm}^2$$

Thus, the area of segment ADB is 14.25 cm² and the area of segment AEB is 142.75 cm².

Example 2: In the given figure, 0 is the centre of the circle with radius 20 cm. Also, area of the shaded portion is 72.66 cm² and the area of unshaded portion is 346 cm². Find the measure of θ . (π = 3.14)



Solution:

It can be seen that the shaded portion has two equal segments APB and CQD of same circle with radius 20 cm whereas the unshaded portion has two equal triangles ΔAOB and ΔCOD .

Radius of circle (r) = 20 cm

$$\angle AOB = \angle COD = \theta$$

Area of each segment $=\frac{1}{2} \times Area$ of shaded portion

- \Rightarrow Area of each segment $=\frac{1}{2} \times 72.66 \text{ cm}^2$
- \Rightarrow Area of each segment = 36.33 cm²

Area of each triangle $=\frac{1}{2} \times Area$ of unshaded portion

- ⇒ Area of each triangle = $\frac{1}{2}$ × 346 cm²
- \Rightarrow Area of each triangle = 173 cm²

Area of segment APB = Area of sector OAPB - Area of \triangle AOB

$$\Rightarrow 36.33 = \frac{\theta}{360} \times \pi r^2 - 173$$

$$\Rightarrow \frac{\theta}{360} \times 3.14 \times 20 \times 20 = 173 + 36.33$$

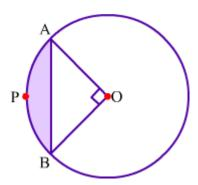
$$\Rightarrow \frac{\theta}{9} \times 31.4 = 209.33$$

$$\Rightarrow \theta = \frac{209.33 \times 9}{31.4}$$

$$\Rightarrow \theta = 59.99$$

$$\Rightarrow \theta \approx 60^{\circ}$$

Example 3: In the given figure, 0 is the centre of the circle. Also, area of the shaded portion is 28.5 cm². Find the area of the circle. $(\pi = 3.14)$



Solution:

We have,

$$\theta = 90^{\circ}$$

Area of segment = 28.5 cm^2

Let the radius of the circle be *r*.

Now,

$$\therefore \text{ Area of segment} = r^2 \left(\frac{\pi \theta}{360} - \frac{\sin \theta}{2} \right)$$

$$\Rightarrow 28.5 = r^2 \left(\frac{3.14 \times 90}{360} - \frac{\sin 90}{2} \right)$$

$$\Rightarrow 28.5 = r^2 \left(\frac{3.14}{4} - \frac{1}{2} \right)$$

$$\Rightarrow 28.5 = r^2 \left(\frac{1.14}{4} \right)$$

$$\Rightarrow r^2 = 28.5 \times \frac{4}{1.14}$$

$$\Rightarrow r^2 = 100$$

$$\Rightarrow r = 10$$

Thus, radius of circle is 10 cm.

Now,

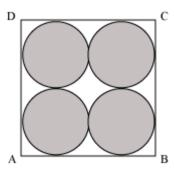
Area of circle = πr^2

- \Rightarrow Area of circle = (3.14 × 10 × 10) cm²
- \Rightarrow Area of circle = 314 cm²

Area of Combination of Circles and Other Plane Figures

In our daily life, we come across various forms of interesting designs that are a combination of plane figures (like design on flower beds, windows, table covers etc.).

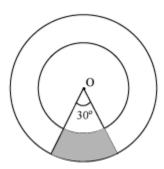
Suppose ABCD is a square land in a resort with side 200 m. There are four artificially created circular ponds of equal area in the land such that the perimeter of each pond touches two of the other three and also the perimeter of the land. The rough sketch of the land is shown below.



Can we calculate the area of the remaining portion of the land that is the area of the land without water?

Example 1: In the following figure, there are two concentric circles. If the ratio of the radius of the larger circle to that of the smaller circle is 3:2 and the length of the radius of the smaller circle is 14 cm, then find the area of the shaded portion. (Take π

$$=\frac{22}{7}$$
)



Solution:

Let, the length of the radius of the larger circle be r_1 .

Given, length of the radius of the smaller circle, r_2 = 14 cm

$$\frac{r_1}{r_2} = \frac{3}{2}$$

 $\frac{r_{\rm l}}{r_{\rm 2}} = \frac{3}{2}$ The ratio of the lengths of the radii is

$$\Rightarrow \frac{r_1}{14} = \frac{3}{2}$$
$$\Rightarrow r_1 = \frac{3}{2} \times 14$$

=21 cm

Now, area of the shaded portion = area of the sector of the larger circle with angle 30°

- area of the sector of the smaller circle with angle 30°

Area of the sector of the larger circle with angle $30^\circ = \frac{30^\circ}{360^\circ} \times \pi r_1^2$

$$=\frac{30^{\circ}}{360^{\circ}} \times \frac{22}{7} \times 21^{2}$$

 $= 115.5 \text{ cm}^2$

Area of the sector of the smaller circle with angle $30^{\circ} = \frac{30^{\circ}}{360^{\circ}} \times \pi r_2^2$

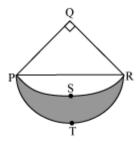
$$=\frac{30^{\circ}}{360^{\circ}} \times \frac{22}{7} \times 14^{2}$$

= 51.33 cm² (approx.)

Therefore, area of the shaded portion = (115.5 - 51.33) cm²

 $= 64.17 \text{ cm}^2$

Example 2: PQR is a right-angled triangle in which PQ = QR = 7 cm, $\angle Q = 90^{\circ}$. If PSR is an arc of a circle with radius 7 cm and centre Q and PTR is a semi-circle with diameter PR, then find the area of the shaded portion.



Solution:

Given, length of the radius of the circle, r = 7 cm

Also,
$$PQ = QR = 7 \text{ cm}$$

Hence, PQ and QR are the radii of the circle.

Given, $\angle Q = 90^{\circ}$.

Thus, the portion described by QPSR is a quadrant of the circle with radius 7 cm.

Area of the quadrant QPSR = $\frac{1}{4}$ × area of the circle with radius 7 cm

$$= \frac{1}{4} \times \pi r^2$$
$$= \frac{1}{4} \times \frac{22}{7} \times 7^2 \text{ cm}^2$$

 $= 38.5 \text{ cm}^2$

On applying Pythagoras theorem in the right-angled triangle PQR, we obtain

$$PR = \sqrt{PQ^2 + QR^2}$$
$$= \sqrt{7^2 + 7^2} \text{ cm}$$
$$= 7\sqrt{2} \text{ cm}$$

Now, area of the semi-circle PTR = $\frac{1}{2} \times \pi \times \left(\frac{7\sqrt{2}}{2}\right)^2$

$$=\frac{1}{2}\times\frac{1}{4}\times\frac{22}{7}\times98$$

 $= 38.5 \text{ cm}^2$

Area of the triangle PQR = $\frac{1}{2}$ × base × height = $\frac{1}{2}$ × 7 × 7 cm² = 24.5 cm²

Thus, area of the segment PSR = area of the quadrant QPSR – area of Δ PQR

$$= (38.5 - 24.5) \text{ cm}^2$$

 $= 14 \text{ cm}^2$

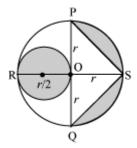
Therefore, area of the shaded portion = area of the semi-circle PTR – area of the

segment PSR

$$= (38.5 - 14) \text{ cm}^2$$

$$= 24.5 \text{ cm}^2$$

Example 3: In the following figure, the two mutually perpendicular diameters PQ and RS of the circle meet at centre 0. Another circle is drawn through R and 0. If the area of the shaded portion is $266 \, \text{cm}^2$, then find the radius of the circle.



Solution:

Let the radius of original circle = r = OS = OP = OQ = OR

Radius of the circle through R and
$$0 = \frac{OR}{2} = \frac{r}{2}$$

As PQ and RS are perpendicular to each other, therefore, OS is the height of the triangle PSQ.

It can be clearly noticed from the figure that

Area of shaded portion = Area of circle through R and O + Area of semi-circle PSQ -

Area of \triangle PSQ

$$266 = \pi \left(\frac{r}{2}\right)^{2} + \frac{1}{2}\pi r^{2} - \frac{1}{2}PQ \times OS$$

$$266 = \pi \left(\frac{r}{2}\right)^2 + \frac{1}{2}\pi r^2 - \frac{1}{2}2 \times r$$

$$266 = \frac{\pi r^2}{4} + \frac{\pi r^2}{2} - r^2$$

$$266 = \left(\frac{3\pi}{4} - 1\right)r^2$$

$$266 = \left(\frac{3}{4} \times \frac{22}{7} - 1\right) r^2$$

$$266 = \frac{19}{14}r^2$$

$$r^2 = 266 \times \frac{14}{19} = 196$$

$$r = \sqrt{196} = 14 \,\mathrm{cm}$$

Hence, the radius of the circle is 14 cm.